CMIP5 Update

Karl E. Taylor

Program for Climate Model Diagnosis and Intercomparison (PCMDI) Lawrence Livermore National Laboratory

Presented to the WCRP Working Group on Coupled Modelling

Hamburg, Germany 24 September 2012

Outline

- Models participating and simulations performed
- Output archive and user support
- Scientific impact
- Remaining priorities
- What about the future of CMIP?

CMIP5 participating groups17 Oct. 2011:22 models available from 13 groups

Primary Group	Country	Madel	
CSIRO-BOM	Australia	ACCESS 1.0, 1.3	
BCC	China	BCC-CSM1.1, 1.1(m)	
GCESS	China	BNU-ESM	
CCCMA	Canada	CanESM2, CanCM4, CanAM4	
DOE-NSF-NCAR	USA	CCSM4, CESM1 (BGC), (CAM5), (CAM5.1,FV2), (FASTCHEM), (WACCM)	
RSMAS	USA	CCSM4(RSMAS)	
CMCC	Italy	CMCC- CESM, CM, & CMS	
CNRM/CERFACS	France	CNRM-CM5	
CSIRO/QCCCE	Australia	CSIRO-Mk3.6.0	
EC-EARTH	Europe	EC-EARTH	
LASG-IAP & LASG-CESS	China	FGOALS- g2, s2, & gl	
FIO	China	FIO-ESM	
NASA/GMAO	USA	GEOS-5	
NOAA GFDL	USA	GFDL- HIRAM-C360, HIRAM-C180, CM2.1, CM3, ESM2G, ESM2M	
NASA/GISS	USA	GISS- E2-H, E2-H-CC, E2-R, E2-R-CC, E2CS-H, E2CS-R	
MOHC	UK	Had CM3, CM3Q, GEM2-ES, GEM2-A, GEM2-CC	
NMR/KMA	Korea / UK	HadGEM2-AO	
INM	Russia	INM-CM4	
IPSL	France	IPSL- CM5A-LR, CM5A-MR, CM5B-LR	
MIROC	Japan	MIROC 5, 4m, 4h, ESM, ESM-CHEM	
MPI-M	Germany	MPI-ESM- HR, LR, P, ESM-P	
MRI	Japan	MRI- AGCM3.2H, AGCM3.2S, CGCM3, ESM1	
NCC	Norway	NorESM1-M, NorESM-ME	
NCEP	USA	CFSv2-2011	
NICAM	Japan	NICAM-09	
INPE	Brazil	BESM OA2.3	



CMIP5 participating groups3 March 201241 models available from 20 groups

Primary Group Country Model CSIRO-BOM Australia ACCESS 1.0, 1.3 BCC BCC-CSM1.1, 1.1(m) China GCESS **BNU-ESM** China CCCMA Canada CanESM2 CanCM4 CanAM4 **DOE-NSF-NCAR** USA CCSM4, CESM1 (BGC), (CAM5), (CAM5.1, FV2), (FASTCHEM), (WACCM) USA CCSM4(RSMAS) RSMAS CMCC Italy CMCC- CESM, CM, & CMS **CNRM/CERFACS CNRM-CM5** France CSIRO/QCCCE Australia CSIRO-Mk3.6.0 **EC-EARTH** Europe **EC-EARTH** LASG-IAP & LASG-CESS FGOALS- g2, s2, & gl China FIO China FIO-ESM NASA/GMAO USA GEOS-5 USA GFDL- HIRAM-C360, HIRAM-C180, CM2.1, CM3, ESM2G, ESM2M NOAA GFDL NASA/GISS USA GISS- E2-H, E2-H-CC, E2-R, E2-R-CC, E2CS-H, E2CS-R Had CM3, CM3Q, GEM2-ES, GEM2-A, GEM2-CC MOHC UK NMR/KMA Korea / UK HadGEM2-AO INM **INM-CM4** Russia IPSL IPSL- CM5A-LR, CM5A-MR, CM5B-LR France MIROC MIROC 5, 4m, 4h, ESM, ESM-CHEM Japan MPI-M MPI-ESM- HR, LR, P, ESM-P Germany MRI- AGCM3.2H, AGCM3.2S, CGCM3, ESM1 MRI Japan NCC Norway NorESM1-M, NorESM-ME NCEP USA CFSv2-2011 NICAM Japan NICAM-09 INPE BESM OA2.3 Brazil



CMIP5 participating groups 59 models available from 24 groups

22 Sept. 2012:

Primary Group	Country	Model	
CSIRO-BOM	Australia	ACCESS 1.0, 1.3	
BCC	China	BCC-CSM1.1, 1.1(m)	
GCESS	China	BNU-ESM	
CCCMA	Canada	CanESM2, CanCM4, CanAM4	
DOE-NSF-NCAR	USA	CCSM4, CESM1 (BGC), (CAM5), (CAM5.1,FV2), (FASTCHEM), (WACCM)	
RSMAS	USA	CCSM4(RSMAS)	
CMCC	Italy	CMCC- CESM, CM, & CMS	
CNRM/CERFACS	France	CNRM-CM5	
CSIRO/QCCCE	Australia	CSIRO-Mk3.6.0	
EC-EARTH	Europe	EC-EARTH	
LASG-IAP & LASG-CESS	China	FGOALS- g2, s2, & gl	
FIO	China	FIO-ESM	
NASA/GMAO	USA	GEOS-5	
NOAA GFDL	USA	GFDL- HIRAM-C360, HIRAM-C180, CM2.1, CM3, ESM2G, ESM2M	
NASA/GISS	USA	GISS- E2-H, E2-H-CC, E2-R, E2-R-CC, E2CS-H, E2CS-R	
MOHC	UK	Had CM3, CM3Q, GEM2-ES, GEM2-A, GEM2-CC	
NMR/KMA	Korea / UK	HadGEM2-AO	
INM	Russia	INM-CM4	
IPSL	France	IPSL- CM5A-LR, CM5A-MR, CM5B-LR	
MIROC	Japan	MIROC 5, 4m, 4h, ESM, ESM-CHEM	
MPI-M	Germany	MPI-ESM- HR, LR, P, ESM-P	
MRI	Japan	MRI- AGCM3.2H, AGCM3.2S, CGCM3, ESM1	
NCC	Norway	NorESM1-M, NorESM-ME	
NCEP	USA	CFSv2-2011	
NICAM	Japan	NICAM-09	
INPE	Brazil	BESM OA2.3	



CMIP5 timeline retrospective:

- 2006: Planning began in earnest.
- Fall 2008: Experiment design approved by WGCM
- January 2010: Experiment details in place
- March 2011: Output requirements and list of requested output finalized
- April 2011: First model output available
- August 2011: RCP forcing datasets finalized
- March 2012: A petabyte of data stored in 2,000,000 files
- July 2012: More than 200 publications based on CMIP5 output in some stage of publication
- Now: 59 models available from 24 modeling centers; 1.7 PB in 4x10⁶ files
- CMIP5 research just beginning

WGCM - 16 23 September 2012

months



"Long-term" experiments: output available, as of (March 3 and) Sept. 22, 2012

Experiment(s)	# of models	Experiment(c)	# of models
* Control & historical	(29) 48	Fast adjustment diagnostic	?
* AMIP	(18) 28	Aerosol forcing	(6) 9
* RCP4.5 & 8.5	(24) 40	*ESM cntrl, hist. & RCP8.5	(8) 13
RCP2.6	(21) 29	Carbon cycle feedback	(7) 10
RCP6	(15) 22	isolation Mid-Holocene	(11) 13
RCP's to year 2300	?	LGM	(11) 13
* 1% CO2 increase	(21) 32	Millenium	(6) 7
* Fixed SST CO2 forcing diagnosis	(10) 12	CFMIP runs	(6) 10
* Abrupt 4XCO2 diagnostic	(20) 30	D & A runs	(16) 17



WGCM - 16 23 September 2012 * Core simulations

"Decadal" experiments: Output available, as of (March 3 and) Sept. 22, 2012

* Core simulations simulations

Experiment(s)	Number of models
*Hindcasts and predictions	(14) 18
AMIP	(7) ?
Volcano-free hindcasts	(1) 2
2010 "Pinatubo-like" eruption	(1) 3
Initialization alternatives	?
Pre-industrial control	(12) ?
1% CO2 increase	(7) ?





Data from providers to users: Modeling group

- Save/calculate CMIP-requested variables
- Rewrite data in conformance with CMIP-imposed data standards
- Place data on a server
- Install "Earth System Grid" (ESG) software to make data uniformly accessible from all models
- "Publish" data to the CMIP5 distributed database

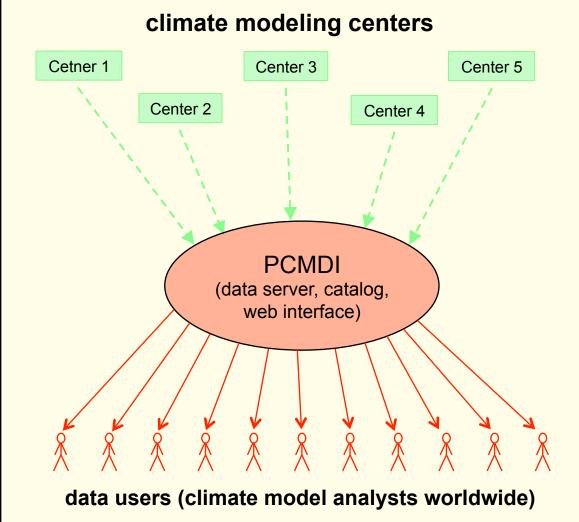


Data from providers to users: PCMDI & the ESG Federation

- Provide CMOR software and tables:
 - For rewrite of model output
 - Enforce conformance with standards
 - Perform first-order QC
- Provide software to modeling groups and data centers:
 - "Publish" data
 - Installs protocols allowing external users to download data (http, gridftp, opendap??)
 - Enable replication
- Provide "portal" software where user can
 - Search distributed archive
 - Download CMIP output (either point-and-click, or with wget scripts)



Evolution of operational ESG: CMIP3



 Data shipped to PCMDI on hard disks

- Delayed availability
- Hindered corrections

- Search through web gateway
- Download from single location (ftp, http)



Evolution of operational ESG: CMIP5 (until recently)

- ESG software architecture similar to CMIP3, but
 - Data distributed worldwide at "data nodes"
 - Catalogs of data were hosted at gateways
 - Gateways shared catalog information
 - Users accessed data through gateways
- ESG limitations
 - Search engine hopelessly slow
 - Gateways often inaccurate in reporting data holdings
 - Overly monolithic structure of gateway software impaired timely
 - Modification to correct performance issues and bugs
 - Implementation of enhancements needed for CMIP5 (e.g., model documentation)

• ESG Federation formed (spring of 2010) to develop alternative



Evolution of operational ESG: CMIP5 peer-to-peer ESGF

• P2P timeline

- Spring 2010: conception
- Spring 2011: unanimous decision to transition to p2p system for CMIP5 (when ready)
- Fall 2011: Prototype system ready for testing
- August 2012: user comment -- "The new portal is wonderful! In one afternoon work achieved more than several weeks work with the old system."
- September 2012: Old gateways deprecated; P2P now operational
- Peer-to-peer (p2p) architecture is designed to be
 - Scalable to data needs of future
 - Simplified and modularized to enable nimble modification
 - Open-source to attract contributions and resources across the community
 - Easy to interface to (by API's)
 - Multiple, fast search options (including simple http inquiry outside user interface)



WGCM - 16 23 September 2012 See pcmdi9.llnl.gov

Additional resources available for users

- Model documentation (Eric Guilyardi's talk)
- CMIP5 website see "Guide to CMIP5" (http://cmip-pcmdi.llnl.gov/cmip5/guide_to_cmip5.html)
- Table of forcings used in each historicalMisc
- Links to modeling centers
- CMIP5 journal publications recorded and searchable (http://cmip.llnl.gov/cmip5/publications/allpublications)



Record of CMIP5 publications

View

CMIP Coupled Model Intercomparison Project World Climate Research Programme

Administration



All Publications			Total Publications Count: 248 Publication Views
Author ?eparovi? L. , A. Alexandru, R. Laprise, A. Martynov, L. Sushama, Ahlström A. , G. Schurgers, B. Smith Ahmed C. B. , S. Sensoy Alan I. , M. Demircan, S. Sensoy Anav A. , P. Friedlingstein, M. Kidston, L. Bopp, P. Ciais,	Article Title Present climate and climate change over North America as simulated by the fifth-generation Canadian Regional Climate Model (CRCM5); (Citation) (More Information) Robustness and uncertainty in terrestrial ecosystem carbon response to CMIP5 climate change projections; (Citation) (More Information) Assessment of climate change effects on agriculture in the Mediterranean countries; (Citation) (More Information) Trends in Turkey climate extreme indices from 1971 to 2004; (Citation) (More Information) EVALUATING THE LAND AND OCEAN COMPONENTS OF THE GLOBAL CARBON CYCLE IN THE CMIPS EARTH SYSTEM MODELS; (Citation) (More Information) Forcing, feedbacks and climate sensitivity in CMIPS coupled atmosphere-ocean	Journal Climate Dynamics Environmental Research Letters Journal of Climate Geophysical Research	 >> All Publications >> By Journal >> By Publication Type >> By Publication Status >> By Publication Year >> By Model >> By Experiment >> By Variable >> By Keyword >> By Sampling Frequency
Andrews T. , J. M. Gregory, M. J. Webb, K. E. Taylor Anstey J. A. , P. Davini, L. J. Gray, T. J. Woollings, N. Butchart,	climate models; (Citation) (More Information) Multi-model analysis of Northern Hemipshere winter blocking and tropospheric jet variability; (Citation) (More Information)	Journal of Geophysical Research	
Arblaster J. M. , L. V. Alexander Armour K. C. , C. M. Bitz, G. H. Roe Arora V. , G. Boer, P.	The impact of the El Nino Southern Oscillation on maximum temperature extremes; (Citation) (More Information) Time-varying climate sensitivity from regional feedbacks; (Citation) (More Information) Carbon-concentration and carbon-climate feedbacks in CMIP5 Earth system	Geophysical Research Letters Journal of Climate	
Balan Sarojini B. , P. Stott, E. Black, D. Polson	Fingerprints of Changes in Annual and Seasonal Precipitation from CMIP5 Models over Land and Ocean; (Citation) (More Information)	Geophysical Research Letters	
			A CONTRACTOR OF A CONTRACTOR O



Submit

Edit

CMIP Coupled Model Intercomparison Project World Climate Research Programme



Submit

Administration

View

All Publications

Edit

Author	Article Title				Journal
?eparovi? L. , A. Alexandru, R. Laprise, A. Martynov, L. Sushama,		Present climate and climate change over North America as simulated by the fifth- generation Canadian Regional Climate Model (CRCM5); (Citation) (More Information)			Climate Dynamics
Ahlström A. , G. Schurgers, B. Smith		Robustness and uncertainty in terrestrial ecosystem carbon response to CMIP5 climate change projections; (Citation) (More Information)			Environmental Research Letters
Ahmed C. B. , S. Sensoy	Assessment of ((Citation) (More		ects on agriculture in the M	editerranean countries;	
Alan I. , M. Demircan, S. Sensoy	Trends in Turke Information)	Frends in Turkey climate extreme indices from 1971 to 2004; (Citation) (More information)			
Anav A. , P. Friedlingstein, M. Kidston, L. Bopp, P. Ciais,		EVALUATING THE LAND AND OCEAN COMPONENTS OF THE GLOBAL CARBON CYCLE IN Journal of Climate THE CMIP5 EARTH SYSTEM MODELS; (Citation) (More Information)			Journal of Climate
Andrews T., J. M. Gregory, M. J. Webb, K. E. Taylor	Forcing, feedbacks and climate sensitivity in CMIP5 coupled atmosphere-ocean climate models; (Citation)			Geophysical Research Letters	
,,,	Andrews T., J. M. Gregory M. J. Webb K. E. Taylor null : "Forcing, feedbacks and climate sensitivity in CMIP5 coupled atmosphere-ocean climate models", <i>Geophysical Research Letters</i> 39, doi:10.1029/2012GL051607, http://www.agu.org/pubs/crossref/2012/2012GL051607.shtml				
	(More Informat	ion)			
	Experiments abrupt4xCO2 piControl sstClim sstClim4xCO2	Models CanESM2 CNRM-CM5 CSIRO-Mk3.6.0 GFDL-CM3 GFDL-ESM2G GFDL-ESM2G HadGEM2-ES INM-CM4 IPSL-CM5A-LR MIROC-ESM MIROC5	Variables land area fraction surface temperature toa incoming shortwave flux toa outgoing longwave flux toa outgoing longwave flux assuming clear sky toa outgoing shortwave flux toa outgoing shortwave	Keywords WG1 (physical climate system) Abrupt change Globe Energy budget Radiatiave forcing Clouds Radiation Feedbacks Climate sensitivity	

Total Publications Count: 248

Publication Views

- >> All Publications
- >> By Journal
- >> By Publication Type
- >> By Publication Status
- >> By Publication Year
- >> By Model
- >> By Experiment
- >> By Variable
- >> By Keyword
- >> By Sampling Frequency

MPI-ESM-P MRI-CGCM3 NorESM1-M

MPI-ESM-LR

flux assuming clear sky

Click on "citation" and "more information" to expand to:

Forcing, feedbacks and climate sensitivity in CMIP5 coupled atmosphere-ocean climate models; (Citation)

Andrews T., J. M. Gregory M. J. Webb K. E. Taylor null : "Forcing, feedbacks and climate sensitivity in CMIP5 coupled atmosphere-ocean climate models", *Geophysical Research Letters* 39, doi:10.1029/2012GL051607, http://www.agu.org/pubs/crossref/2012/2012GL051607.shtml

(More Information)

Experiments abrupt4xCO2 piControl sstClim sstClim4xCO2	Models CanESM2 CNRM-CM5 CSIRO-Mk3.6.0 GFDL-CM3 GFDL-ESM2G GFDL-ESM2M HadGEM2-ES INM-CM4 IPSL-CM5A-LR MIROC-ESM MIROC5 MPI-ESM-LR MPI-ESM-P MRI-CGCM3 NorESM1-M	Variables land area fraction surface temperature toa incoming shortwave flux toa outgoing longwave flux toa outgoing longwave flux assuming clear sky toa outgoing shortwave flux toa outgoing shortwave flux assuming clear sky	Keywords WG1 (physical climate system) Abrupt change Globe Energy budget Radiatiave forcing Clouds Radiation Feedbacks Climate sensitivity
--	---	--	--





Different subsets of information can be displayed.

CMIP Coupled Model Intercomparison Project World Climate Research Programme

Administration

View



			Total Publications Count: 248
All Publications			Publication Views
Author Peparovi? L. , A. Alexandru, R. Laprise, A. Martynov, L. Sushama, Ahlström A. , G. Schurgers, B. Smith Ahmed C. B. , S. Sensoy Alan I. , M. Demircan, S. Sensoy Anav A. , P. Friedlingstein, M.	Article Title Present climate and climate change over North America as simulated by the fifth-generation Canadian Regional Climate Model (CRCM5); (Citation) (More Information) Robustness and uncertainty in terrestrial ecosystem carbon response to CMIP5 climate change projections; (Citation) (More Information) Assessment of climate change effects on agriculture in the Mediterranean countries; (Citation) (More Information) Trends in Turkey climate extreme indices from 1971 to 2004; (Citation) (More Information) EVALUATING THE LAND AND OCEAN COMPONENTS OF THE GLOBAL CARBON	Journal Climate Dynamics Environmental Research Letters	 >> All Publications >> By Journal >> By Publication Type >> By Publication Status >> By Publication Year >> By Model >> By Experiment >> By Variable >> By Keyword
Kidston, L. Bopp, P. Ciais, Andrews T., J. M. Gregory, M. J. Webb, K. E. Taylor Anstey J. A., P. Davini, L. J. Gray, T. J. Woollings, N. Butchart,	CYCLE IN THE CMIPS EARTH SYSTEM MODELS; (Citation) (More Information) Forcing, feedbacks and climate sensitivity in CMIPS coupled atmosphere-ocean climate models; (Citation) (More Information) Multi-model analysis of Northern Hemipshere winter blocking and tropospheric jet variability; (Citation) (More Information)	Geophysical Research Letters Journal of Geophysical Research	» By Sampling Frequency
Arblaster J. M. , L. V. Alexander Armour K. C. , C. M. Bitz, G. H. Roe Arora V. , G. Boer, P.	The impact of the El Nino Southern Oscillation on maximum temperature extremes; (Citation) (More Information) Time-varying climate sensitivity from regional feedbacks; (Citation) (More Information) Carbon-concentration and carbon-climate feedbacks in CMIP5 Earth system	Geophysical Research Letters Journal of Climate Journal of Climate	
Balan Sarojini B. , P. Stott, E. Black, D. Polson	models; (Citation) (More Information) Fingerprints of Changes in Annual and Seasonal Precipitation from CMIP5 Models over Land and Ocean; (Citation) (More Information)	Geophysical Research Letters	



Submit

Edit



CMIP Coupled Model Intercomparison Project



World Climate Research Programme

Submit Edit View

Administration

Publications analyzing model: ACCESS1.0

Author	Article Title	Journal
Bathols J., C. Heady, I. G.	Are climate models more skillful in their home continent?; (Citation) (More	Bulletin of the American
Watterson	Information)	Meteorological Society
Bracegirdle T. J. , D. B. Stephenson	On the robustness of emergent constraints used in multi-model climate change projections of Arctic warming; (Citation) (More Information)	Journal of Climate
Brown J. R. , A. F. Moise, R. A. Colman	The South Pacific Convergence Zone in CMIP5 simulations of historical and future climate; (Citation) (More Information)	Climate Dynamics
Brutel-Vuilmet C. , M. Menegoz, G. Krinner	An analysis of present and future seasonal Northern Hemisphere land snow cover simulated by CMIP5 coupled climate models; (Citation) (More Information)	The Cryosphere
Ceppi P. , Y. Hwang, D. M. Frierson, D. L. Hartmann	Southern Hemisphere jet latitude biases in CMIP5 models linked to shortwave cloud forcing; (Citation) (More Information)	Geophysical Research Letters
Collier M. A. , L. D. Rotstayn, J. Kim, K. Kim	An assessment of central and eastern Pacific El Nino's in the CSIRO-Mk3.6, ACCESS1.0 and ACCESS1.3 CMIP5 coupled climate models and their impact on Australian Rainfall; (Citation) (More Information)	Journal of Climate
Dirmeyer P. A. , Y. Jin, B. Singh, X. Yan	Trends in land-atmosphere interactions from CMIP5 simulations; (Citation) (More Information)	Journal of Hydrometeorology
Dirmeyer P. A. , Y. Jin, B. Singh, X. Yan	Evolving land-atmosphere interactions over North America from CMIP5 simulations; (Citation) (More Information)	Journal of Climate
Du Y. , X. Shang-Ping, Y. Ya-Li, X. Zheng, L. Liu,	Indian Ocean variability in the CMIP5 multi-model ensemble: The basin mode; (Citation) (More Information)	Journal of Climate
DU Z. , R. HUANG, G. Huang	How Well can CMIP5 CGCMs Simulate the EAP/PJ Teleconnection Pattern and its Corresponding Summer Climate in the East Asian Monsoon Region; (Citation) (More Information)	Other
DU Z. , R. HUANG, G. Huang	How well can CMIP5 CGCMs simulate the Asian summer monsoon rainfall and its interannual variability and their future projections; (Citation) (More Information)	Advances in Atmospheric Sciences
Fettweis X., B. Franco, M.	Estimating Greenland ice sheet surface mass balance contribution to future sea level rise using the regional atmospheric climate model MAR: (Citation)	The Cryosphere Discuss
		AND REAL PROPERTY AND INCOME.

Total Publications Count: 248 Count 45 ACCESS1.0 ACCESS1.3 28 BCC-CSM1.1 94 BCC-CSM1.1-m 17 BESM-OA2.3 6 BNU-ESM 23 CanAM4 23 CanCM4 34 CanESM2 126 CCSM4 104 CCSM4-RSMAS 13 CESM-BGC 20 CESM1-CAM5 24 CESM1-CAM5.1.FV2 15 CESM1-FASTCHEM 17 CESM1-WACCM 18 CFSv2-2011 12 CMCC-CESM 15 CMCC-CM 25 CMCC-CMS 17 CNRM-CM5 120

Additional resources available for users

- Model documentation (Eric Guilyardi's talk)
- CMIP5 website see "Guide to CMIP5" (http://cmip-pcmdi.llnl.gov/cmip5/guide_to_cmip5.html)
- Table of forcings used in each historicalMisc
- Links to modeling centers
- CMIP5 journal publications recorded and searchable (http://cmip.llnl.gov/cmip5/publications/allpublications)
- Obs4MIPs coordinated with CMIP5 (Peter Gleckler's talk)



What's being done to enhance CMIP5 data services?

Well along:

- p2p ESG interface to model and experiment documentation
- Replication of subset of data (redundancy, improved performance, server-side calculations)
- Additional methods to download (gridFTP, ftp of a subset)
- Service to inform users of availability of new datasets of interest



What's being done to enhance CMIP5 data services?

In development:

- Sub-setting and server-side computation
- Service to tell users whether their files have been withdrawn/replaced
- Method of recording provenance of data used in CMIP5 publications (e.g., doi assignment and other options)
- Scalable method of reporting/notifying users of errors in data, but at present: <u>http://cmip-pcmdi.llnl.gov/cmip5/errata/cmip5errata.html</u>
- Improved automated QC



Remarks on CMIP's future

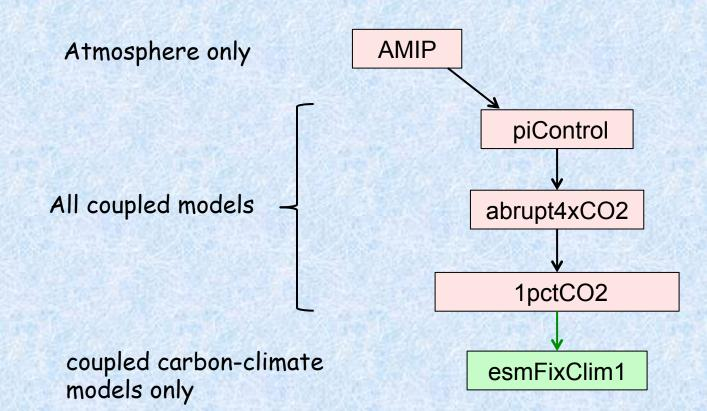
- Value of multi-model ensemble has been established
- CMIP has subjected models to wider scrutiny
- Resources devoted to CMIP tax modeling groups heavily

Suggestion:

- Establish a set of benchmark experiments that would
 - Be done anyway by most groups as part of the development cycle.
 - Evolve only slowly
 - Be revisited whenever a new model was developed
- Additional, specialized intercomparisons would build on these and make use of the same standards and infrastructure.

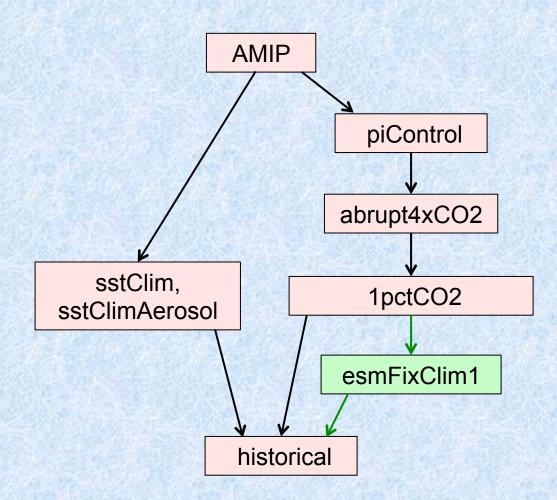


Start with essential CMIP benchmark experiments (omitting decadal prediction for now)



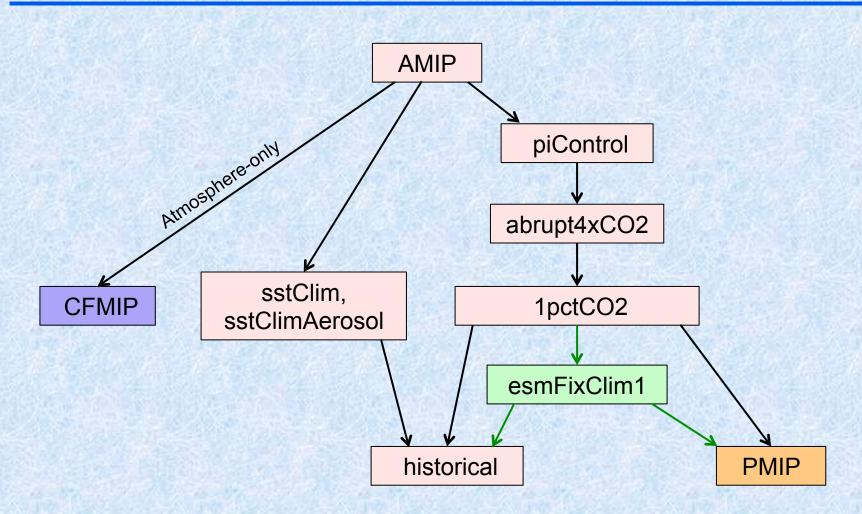


Include historical run for baseline detection & attribution experiments



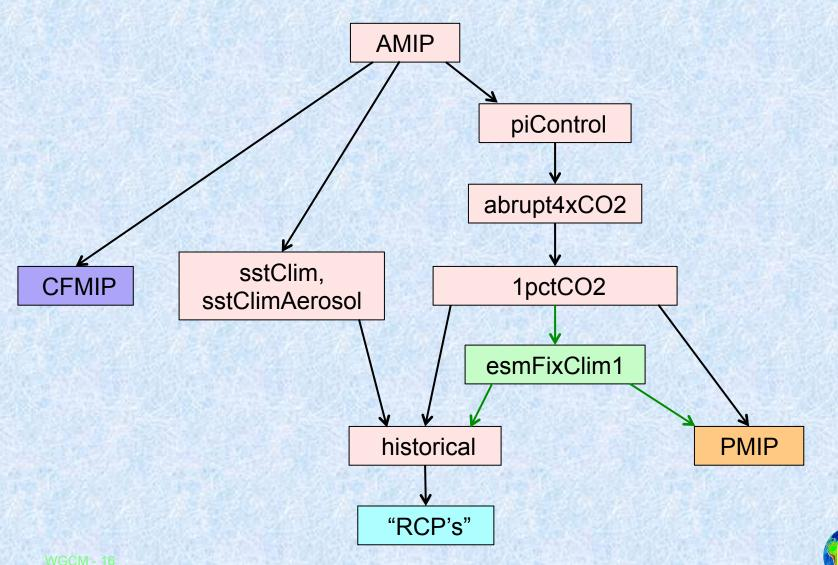


Special interest MIP's would fit in but might not be revisited with every model version.





RCP runs (or their successors) would only be performed when needed for IPCC assessments





CMIP website:

http://cmip-pcmdi.llnl.gov

(or search on "CMIP5")

PCMDI - Program For Clim	nate Model Diagnosis and Intercomparison PCMDI Home CAPT AMIP SMIP PMIP APE Contact			
Denmark ^{No} n _{Way} Japa Pus ^{sia} S. Korea The Netherlands Chi Australia USA	Germany France CMIP5 Coupled Model Intercomparison Project			
СМІР5	CMIP Home \ CMIP5 Home \ Guide to CMIP5 \			
Home E CMIP5 Overview CMIP Home Name	CMIP5 - Guide to CMIP5			
News Guido to CMIPS Experiment Design Data Access For Data Providers More Info	CMIP5 Essential Information 23 November 2011			
More Info 📃 🛃	CMIP5 Experiment Design Overview:			
CMIP5 Errata	The primary reference for experiment design is:			
CMIP5 Publications Obs4MIPs Wiki Contact	Taylor, K.E., R.J. Stouffer, G.A. Meehl: An Overview of CMIP5 and the experiment design." Bull. Amer. Meteor. Soc., 93, 485-498, doi:10.1175/BAMS-D-11-00094.1, 2012.			
	An overview of various aspects of CMIP5 is provided by:			
	WCRP Coupled Model Intercomparison Project - Phase 5: Special Issue of the CLIVAR Exchanges Newsletter, No. 56, Vol. 15, No. 2			
	A fuller description ("lots of details") of the experiments can be found in:			
	A Summary of the CMIP5 Experiment Design			
	The objectives and strategy for the CMIP5 decadal predictions simulations is summarized in:			
	Meehl, Gerald A., and Coauthors: Decadal Prediction. Bull. Amer. Meteor. Soc., 90, 1467–1485, doi:10.1175/2009BAMS2778.1, 2009.			
	For further background and information, consult the following web page:			
	Experiment Design			





